
Summer Housing Application Guidebook



Welcome to the MyHousing Guidebook!

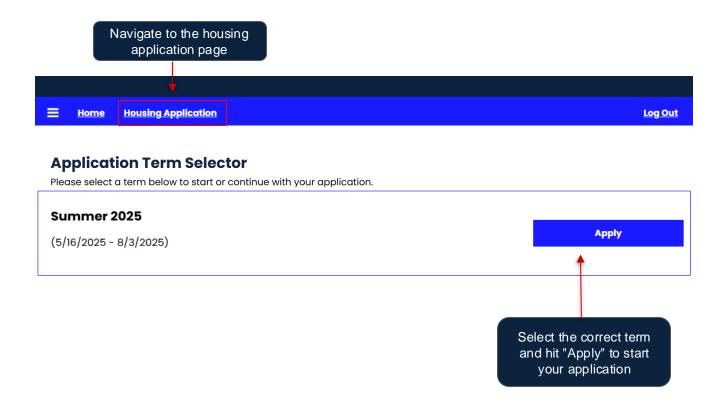
Here is all you need to know about how to submit your Housing Application on the new MyHousing portal!

Remember you can always email the Office of Residence Life at <u>reslife@xavier.edu</u> or call 513-745-3203 if you have any questions!

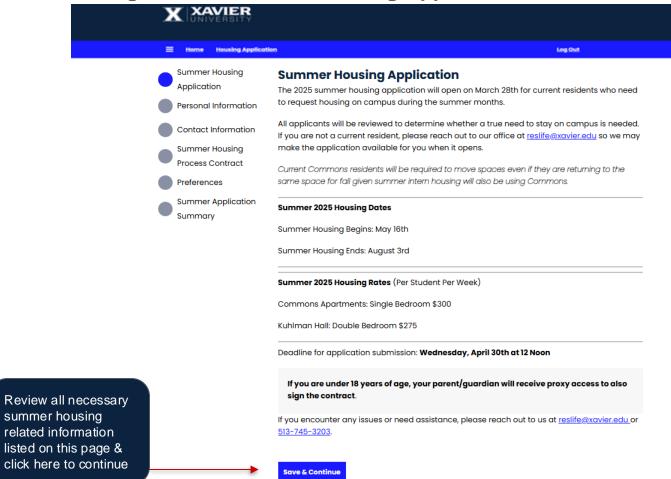
Step 1: Log into the <u>MyHousing</u> portal at <u>xavier.edu/myhousing</u>



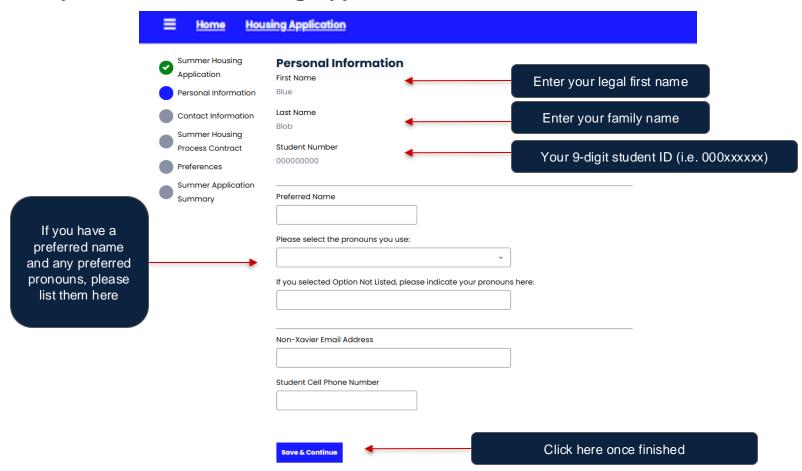
Step 2: Select the correct term of your stay under Housing Application



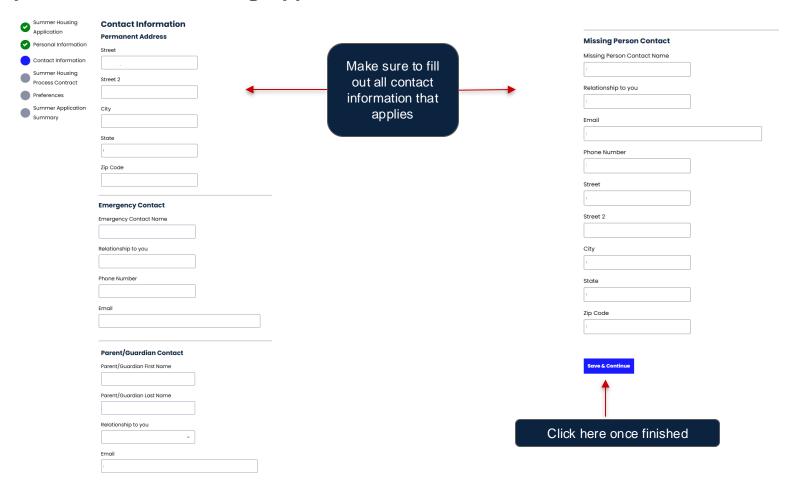
Step 3: Start filling out the Summer Housing Application



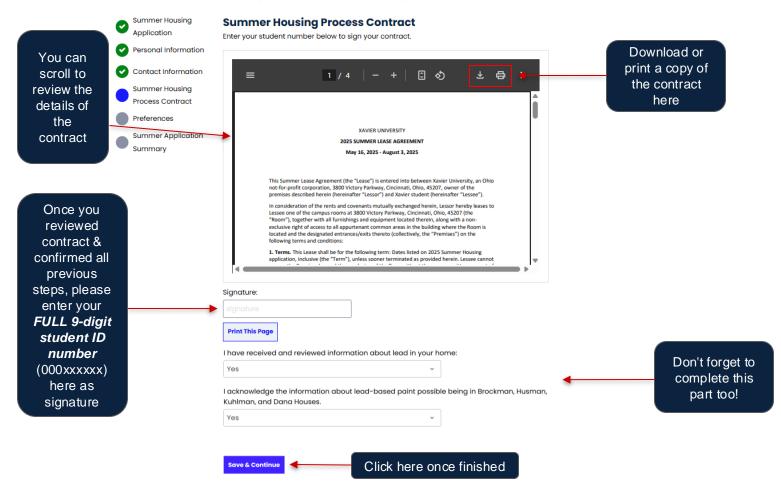
Step 4: Fill Out the Housing Application - Personal Information



Step 5: Fill Out the Housing Application - Contact Information



Step 6: Review & Sign the Housing Contract



Step 6.5: Review & Sign the Housing Contract – If student is under 18

If you are currently under the age of 18, you will see this page that ask you to have your legal guardian to sign the housing contract

Parent/Guardian Agreement

As a student under the age of 18, a parent or guardian signature is required on your housing contract. Please select 'Send Agreement' below to send a copy of the agreement to your parent/guardian.

You will not be able to continue your application until a parent/guardian signature is recieved.

Add

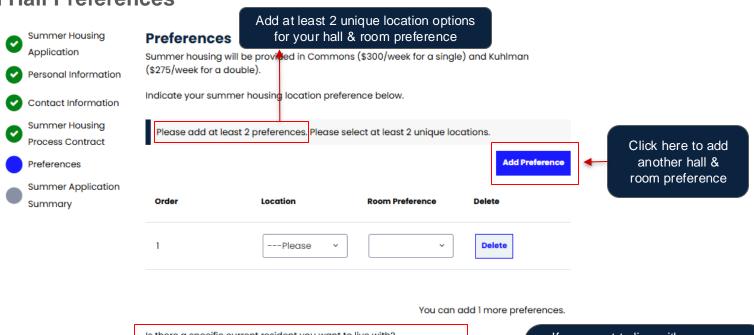
Send

First Name Email Relationship

Agreement

Save & Continue

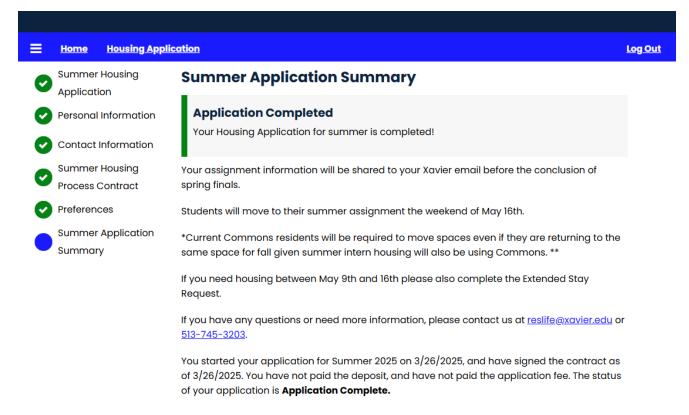
Step 7: Add Hall Preferences



Is there a specific current resident you want to live with? Name of Requested Roommate	If you want to live with someone specifically for your summer housing, be sure enter their information here & ask them to also input your name here to ensure mutual request
---	--

Save & Continue

Step 8: Application Summary



Congratulations! You have now completed your summer housing application. If you have any additional questions, you can always email reslife@xavier.edu or call 513-745-3203.